TU TOWSON UNIVERSITY FACT SHEET FALL 2023

FALL TERM ENROLLMENT

HEAD COUNT	2019	2020	2021	2022	2023
Undergraduate	19,619	18,730	17,907	16,861	16,517
Graduate	3,090	3,187	2,949	2,932	3,010
TOTAL	22,709	21,917	20,856	19,793	19,527
FTE*	19,382	18,705	17,654	16,857	16,703

*Full-Time Equivalency

UNDERGRADUATE BY LEVEL			
Freshmen	4,220		
Sophomores	3,252		
Juniors	4,109		
Seniors	4,692		
Other*	244		
TOTAL	16,517		

*Other undergraduates include non-degree-seeking students and those seeking additional bachelor's degrees.

RESIDENCY *	UNDERGRAD	GRAD
MD Residents	91%	86%
Out-of-State Res	idents 8%	9%
Foreign Students	s 1%	5%

*Residency at time of application.

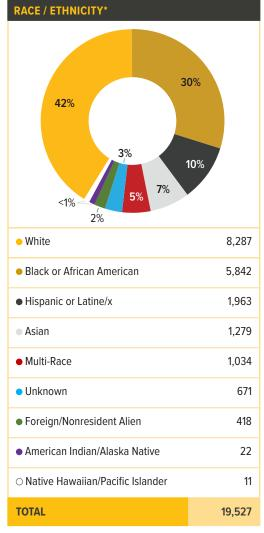
*Percentages are rounded and may not equal 100.

HONORS COLLEGE ENROLLMENT*		
Business & Economics	80	
Education	35	
Fine Arts & Communication	98	
Health Professions	119	
Liberal Arts	176	
Science & Mathematics	211	
Undeclared	0	
TOTAL	719	


Office of Institutional Research | Office of the Provost

*Represents an All Majors count; Honors head count = 663.

GENDER	MEN	WOMEN
Undergraduate	6,903	9,614
Graduate	686	2,324
TOTAL	7,589	11,938



*Percentages are rounded and may not equal 100.



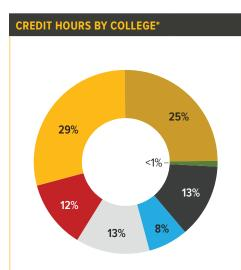
Prepared by the Office of Institutional Research, October 2023. Additional details can be found at towson.edu/ir



TU TOWSON FACT SHEET FALL 2023

Office of Institutional Research | Office of the Provost

STUDENT CREDIT HOURS




CREDIT HOURS BY CAREER	
Undergraduate	225,685.5
Graduate	19,438.5
TOTAL	245,124.0

CREDIT HOURS BY INSTRUCTION LOCATION			
Main Campus	207,430.0		
Off-Campus	5,171.0		
Online	32,523.5		
TOTAL	245,124.0		

 Liberal Arts 	70,074.5	
Science & Mathematics	62,409.0	
Fine Arts & Communication	31,570.0	
Business & Economics	30,828.0	
Health Professions	29,801.0	
Education	19,168.0	
● Other ^{**}	1,273.5	
TOTAL	245,124.0	

*Percentages are rounded and may not equal 100. **Other includes Honors College





DEGREES & CERTIFICATES

ТҮРЕ	2019	2020	2021	2022	2023
Bachelor's	4,619	4,701	4,628	4,529	4,064
Master's	887	829	989	900	844
Doctorate	23	28	30	57	50
Degree Total	5,529	5,558	5,647	5,486	4,958
Certificates	183	219	217	266	270
TOTAL	5,712	5,777	5,864	5,752	5,228